



INTERNATIONAL JOURNAL OF RECENT TECHNOLOGY SCIENCE & MANAGEMENT

"A STUDY ON INTERNAL COMBUSTION ENGINE FINS"

Asif Hussain 1, Dr Gurjeet Singh 2

¹ Research Scholar, IES College of Technology, Bhopal (M.P.),India ²Assistant Professor, IES College of Technology, Bhopal (M.P.),India

ABSTRACT

The cooling fins permit the wind and air to transport the heat away from the engine. Low rate of heat transfer via cooling fins is the primary trouble in this kind of cooling. xtended surfaces has its major significance in heat transfer and thermal management in internal combustion engine they plays a major role in performance of combustion engines, In this paper heat transfer effectiveness of fins were studied also with literature survey to identify the previous works that have been performed by mathematical, analytical and numerical methods with optimizing profiles, materials and process parameters, this survey paper segmented and clustered the detail description of internal combustion engine fins, This paper reviews the recent researches that were performed in heat sinks by considering various parameters and methods.

Keyword: Convection, fins, heat dissipation, thermal analysis, Air cooled engines, Water cooled Engines, Heat transfer coefficient.

I. INTRODUCTION

Generally or practically all ignition motors Engines are liquid cooled utilizing either air (an perform liquid) or a fluid specialist like water running ceaselessly utilizing mechanical siphon through a gadget (radiator) cooled via air. In air cooling framework, heat is dispensed or driven away by the air streaming over and around the chamber. Here blades are sew the plate and chamber barrel which give further warmth conductive and heat emanating surface. In water cooling arrangement of cooling motors, the chamber dividers and heads are given or outfitted with coat Cooling blades encourage keep Chevrolet potential unit battery at perfect temperature we as a whole handle that essentially just if there should arise an occurrence of ignition (IC) motors, burning of air and fuel happens inside the motor chamber and hot gases are produced. The temperature of gases is around 2300-2500°C. this might be a horrendously high temperature and will result into consuming of oil film between the moving parts and will result into seizing or attaching of indistinguishable. Thus, this temperature should be diminished to with respect to 150-200°C at that the motor will work most quickly, an over the top amount of cooling is to boot not captivating since it lessens the warm intensity or proficiency. Thus, the objective or reason for this cooling framework is to remain the motor running at its most operational temperature while not warm gathering inside the motor. it's to be noticed that the motor is style of wasteful once it's cold and in this manner the cooling framework is assumed in such the way that it forestalls cooling once the motor is warming or warming up and till it accomplishes generally affordable or specialist resistible by motor working temperature, at that point it begins cooling.




Fig.1 Engine Head

The vitality move from the consuming office of an (IC) start Engines are scatter in three particular habits that, as for 5 percent(%) the fuel essentialness is recoup into significant shaft work or basically mechanical work and concerning percent(%) imperativeness is removed to the vapor, concerning third of the whole warmth created all through the consuming methodology ought to be transmitted from the start chamber through the chamber dividers and plate to the air.

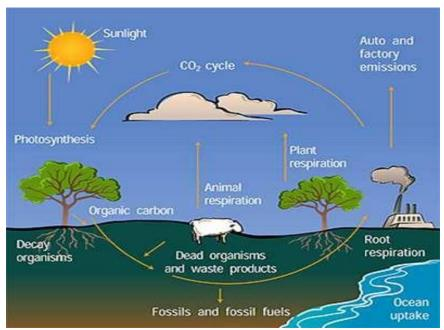


Fig. 2 Fuel Energy

II. LITERATURE REVIEW

Mohaimen Muhammed Abbood et al. (2021) put eight different-shaped fins around cylinders in an effort to improve heat transfer in motor vehicles. Under constant heat flux (6, 12, 25 kw/m 2), this procedure was numerically tested using Fluent software (Ansys 19.0) for various Reynolds numbers (4, 6, and 8 10 4). The aluminum alloy used for the fin bodies has a thermal conductivity of 237 W/m-k. All four kinds of fins—square, circular, elliptical, and air foil—were examined, and all of them had the same thickness (5 mm), pitch, gap between each fin (3 mm), and surface area (0.0745 m2) Air was the working fluid used. The cylinder with square fins, which had the highest heat transfer coefficient, was the best case, according to the findings. Sujan Shrestha et al. found that, in general, an increase in the Reynolds number corresponds to an increase in the rate of heat transfer. [1]

ISSN: 2455-9679

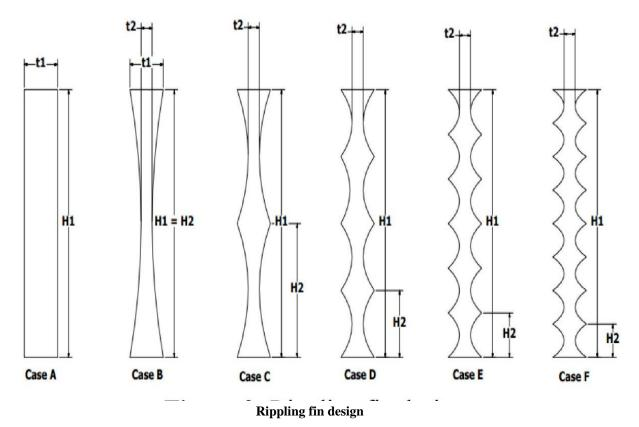
SJIF Impact Factor: 6.008

Abhishek Dasore et al [2021] Studied approximately Comparative numerical investigation of square and elliptical fins for IC engine. He found elliptical fin has hig engine cylinder is 6730 ok (4000 C).

- The common static temperature for elliptical fin tip is 656 ok and for square
- The price of warmth transfer is excessive due to its geometric impact in case of elliptical
- Average surface warmness transfer coeffic W/m2 okay. [2]

S.Okay. Mohammad Shareef et al [2021] researched approximately fin profiles. He used material copper alloy and Al 6082 within the present research viz., rectangular profile, circular profile and angular profile.

- Greater than 60% reduction in weight of engine body is attained by angular fin formed engine frame over unique fin profile engine frame.
- Maximum warmth flux cost is acquired for angular profiled fin [3]
- **J. Laxmi Prasad et al [2021]** published warmth transfer evaluation for 2 current cylinder and varying the geometry of the c of fins this analysis done by means of supplying slots on fins it will motive more warmness switch and cools B.J. Patil[4] finished Thermal evaluation of wheeler engine fins new fin design are step fin, and wavy fin used- Aluminium Alloy (A319) and reveals warmness from the cylinder minimum temperature in step layout fin is forty.43 minimal temperature inside the wave design.[4]
- **B.J. Patil et al** [2021] completed Thermal evaluation of wheeler engine fins new fin layout are step fin, and wavy fin used- Aluminium Alloy (A319) and reveals warmth from the cylinder minimal temperature in step layout fin is forty. Forty three minimum temperature inside the wave. [5]
- **I El Ghandouri et al [2020]** orked in layout and Numerical Investigations of herbal Convection heat switch of a brand new Rippling Fin shape. Material used had been aluminum e located that Rippling fins offer excessive cooling. Performance in comparison to square fins. The fins design with one ripple is the satisfactory warmth sink, having the best cooling overall performance with a mass discount of forty four% as compared to rectangular fins. In phrases of mass, case C have the highest mass discount of 47.83% in comparison to case A with square fins.[6]



http://www.ijrtsm.com@ International Journal of Recent Technology Science & Management

P. Senthilkumar et al [2020] worked in layout and thermal evaluation on round fin and founds Triangle profile fins yield a decrease tip temperature distribution than different V-kind fin array layout performs better than rectangular vertical fin array and V-fin array with bottom spacing layout. [7]

- C Thiagarajan et al [2020] posted warmness switch evaluation and optimization of engine cylinder liner using distinctive substances Use exclusive fabric for i)CI, ii) Mg alloy, iii)Ti alloy for locating thermal flux and thermal gradient and reveals maximum thermal flux for 1.5mm thickness for magnessium alloy then forged iron and titanium alloy. [8]
- **S. Padmanabhan et al** [2020] researched on investigation of temperature distribution of fin profiles the use of analytical and CFD evaluation and used aluminum as fin material square shaped fin has 10% more warmness switch than the triangular fin in all strokes of the take a look at engine in both CFD and analytical methods. Validated with analytical and cfd techniques. [9]

Nitesh Kumar Yadav et al. (2019) A variety of methods can be used to demonstrate the warmth movement forms in an internal ignition motor. These methods range from simple warm systems to demonstrating multidimensional differential conditions. To increase the amount of heat that moves through the chamber through convection, blades are placed outside of it. Knowing the warmth scattering inside the chamber is increasingly useful for warm investigation of the motor chamber blades. According to a writing study, the coefficient of warmth transfer is influenced by the changing cross area of the blades and that warmth transfer is enhanced through wider surfaces. This examination is helpful in determining the optimal balance geometry and material for a faster heat dissipation rate and motor cooling. For the motor square, we are currently using general materials like dark cast iron. SOLIDWORKS is used to structure the components, and ANSYS is used to conduct the investigation.[10]

Naman Sahu et al. (2018). One of the most important motor parts is the engine chamber, which is exposed to extreme temperatures and heat loads. To increase the amount of heat that moves through the chamber through convection, blades are placed outside of it. Knowing the warmth scattering within the chamber is becoming increasingly useful for warm examination of the motor chamber blades. The most recent inquiries have shown that a variety of balances, balance pitch, balance design, wind speed, texture, and atmospheric conditions influence heat transfer by blades. The current research aims to expand on this knowledge. A recent study demonstrates that expanded surfaces enhance heat transfer and that shifting balance cross-areas have an impact on the coefficient of heat transfer. Charan et.'s research is helpful in determining the optimal balance geometry and material for a faster heat dispersal rate and motor cooling.[11]

Charan, Srivastav al. (2018) dissected expanded surfaces, which are typically utilized in a variety of design applications to improve convection heat movement. The purpose of creating apertures on the blade's parallel surface is to effectively increase heat transfer rate. The investigation reveals that aluminum with three holes punctured in a triangular pattern has the lowest tip temperature and the highest warmth movement. According to the inquiry investigation, the nusselt number rises for punctured balance in comparison to non-punctured blade. [12]

K. Rama Chandra Manohar et al.'s [2018] Engine (SPLENDOR 150 CC), one of the most important mechanical assemblies in an automobile that is exposed to aeronautical temperature and warm anxieties, it is argued that a three triangle horizontally punctured aluminum is generally appropriate for the balance applications. The balances are expansion fundamentals that are used to blow the calefaction from the engine and change depending on how cool the operator is. Blades are generally accustomed to reaching the balance adjustment amount between the plan and the environment. By carrying out a computational breeze test on the operator's (SPLENDOR 150 CC) cooling balances, it is possible to gain an understanding of the temperature delight amount and the principle that is currently being carried out in order to arrive at the temperature adjustment rate. At the moment, the balances on the specialist brilliance 150ccso are adjusted by inserting various types of indents that are made of the material that was previously mentioned. For effective blade planning, the capacity and ability of the balances are of immeasurable importance. Our primary objective is to activate the breeze of calefaction at designated locations, and the test is carried out using ANSYS.[13]

Beldar et al. al. (2017) utilized CFD programming for ongoing warm investigation. The pressure drop and wind

stream examinations had been completed. The score size varies from 10% to 30%, and the heat input varies from 25 watt to 45 watt to 65 watt. Blade cluster will decrease in the unremunerated region, but warmth movement will increase while the area of balance will decrease. When the central component of the balance is presented to fresh virus air again with pay balance cluster, it is discovered that warmth movement is expanding. According to Rajesh et al., the arrangement of an indent at the center of the balance causes a change in the normal air stream, an increase in the visible speed across the channel, a variation in the pneumatic stress across the channel, and an increase in the air temperature in the tube-shaped warmth sink.[14]

Rajesh et al. (2017) examined the warm properties using a variety of geometry, material (Cu and Al amalgam 6082), balance separation, and chamber blade thickness. The Fins models are created by varying the thickness of the balances for the two geometries and the geometry roundabout. Pro/Engineer and UniGraphics, both 3D demonstrating programs, were utilized. To determine variety temperature transmission after some time, warm examination was performed on the chamber balances. ANSYS was used to finish the examination. It has been hypothesized that conducting warm investigation on the motor chamber blades would provide useful information regarding the warmth scattering within the chamber. [15]

Jain and al. (2017) altered its geometry to disrupt the warm warmth distribution of balances. In order to anticipate the brief warm conduct, parametric balance models have been developed. After that, models were created using a variety of geometric shapes, like triangular, rectangular, and blades with augmentation. The CREO Parametric 2.0 displaying software was used. ANSYS 14.5 was used to complete the examination. After selecting the material, the third step is to increase the framework's warmth move rate by varying geometrical parameters such as cross sectional region, parameter, length, thickness, and so on, resulting in balances of varying shapes and geometries.[16]

Kummitha et al. al. (2017) report that the majority of the material used to construct the balance body is Aluminum Alloy 204, which has a warm conductivity of 110-150W/m-0C. took a warm look at the chamber square. The warm tests used a variety of combinations to find the best material that kept the motor in good working order, provided the highest heat transfer rate, and was of high quality and light weight. Utilizing GAMBIT software, the enthusiasm genius bicycle chamber square was considered and displayed for this study, and ANSYS software was used to conduct warm investigations. As a result, aluminum amalgams are also being considered for warm testing right now, and all of the results are being weighed to determine which one is the best. In comparison to the other compounds under consideration, it is reasonable to assume that the A380 had a higher quality and a faster warmth transfer rate. [17]

Ravi kumar et al. (2017) examined the geometric aspects and structure of the warmth sink for enhancing the warm presentation. This project uses warm assessment to find a solution for cooling a computer with a 5 W CPU. The structure offered the option of cooling the machine as a whole using a heat sink connected to the CPU. This study took into account the control of CPU heat sink methodology, as well as the design of square plate heat sink blades with an aluminum base plate and round barrel-shaped pin balances. The goal of the open door model of heat balances has been to spread heat more widely. The proposed substance has been investigated in ANSYS, and the standard state and transient warm assessment results are used as a comparison.[18]

Sandeep kumar et al. (2017) The transient warm investigation on the actual structure of the Bajaj Find 125 CC single chamber motor was done in order to investigate the warmth move rate from the warming zone in the IC motor. In order to improve the IC motor's warmth transfer and improve geometrical parameters, transient warm tests were carried out on the actual and proposed motor chamber plans. The results show that the proposed design of an IC motor performs better and has a faster rate of heat transfer from the heating zone, which is why the results of the current work are seen as focusing more on it and suggesting a new plan as a replacement. At a temperature of 25 °C, transient warm investigation was carried out on a real plan and two distinct geometrical structures. [19]

Mogaji et al. (2017) conducted a numerical study of the heat flow through the balance of a rectangular profile surface, both with and without radiation heat loss. The effects that physical parameters have, such as: length, L, thickness, t, the balance metal type, emissivity, and, as well as the balance warm execution, have nearly been

considered. Regardless of the balance type of the metal that was taken into consideration during the examination, it was observed that the heat scattering rate of the blade with warm radiation was higher than that of the blades without warm radiation. When compared to treated steel, aluminum and copper materials showed an apparent improvement in the balance warm execution when considering the impact of increasing the blade material emissivity exposed to radiation and heat misfortune. [20]

Deepak Tekhre et al [2017] find in his assessment paper

- The turbulence of air also get expanded with the aid of advent on holes.
- Fin arrays with square extensions offer near approximately 13 % to 21% more enhancement of heat transfer as evaluate to other sort of fins
- fin with fabric Aluminum Alloy 6061 is higher than different fabric
- large wide variety of fins with much less thickness may be favored in excessive pace vehicles than thick fins with much less numbers because it enables inducing greater turbulence and as a result better warmth transfer.[21]

Pulkit Sagara et al [2017] used Aluminium alloy 6061 and reveals that floor roughness additionally affect the heat transfer price that the charge of heat dissipation increases because the roughness increase for identical region and quantity.[22]

Dr. S. C. Kongre et al [2016] published A evaluation Paper on Thermal analysis and warmth transfer of unmarried Cylinder S. I. Engine Fins and unearths

- The perforated fin enhances heat transfer
- . along with the geometry of perforation the spacing between perforations & thermodynamic properties of cloth additionally have substantial impact on the warmth convection technique.
- more quantity of fins outcomes in cooler device, stack of modified fin is found to be extra effective in warmth transfer additionally outcomes in cloth discount. [23]

A revised pin plan for a pin blade heat sink in which the pins have been extended outward was presented by **Arefin** (2016). From that point on, a numerical approach was used to conduct a warm examination of both the standard pin balance heat sink and the modified pin blade heat sink to determine whether normal convection exists for a round shape in an inline process that is compatible with a constant state condition. It has been demonstrated that the modified pin blade heat sink performs better than the standard ones. This numerical warm investigation was carried out with Solidwork's assistance. The simulation used to create the proposed model of the adjusted pin balance heat sink. In the same area, the standard pin balance heat sink was also constructed for testing. The adjusted model and traditional model were thoroughly examined in a planned and well-thought-out manner. [24]

Balendra and co. al. (**2016**) tested, tested, and played with a rectangular unnotched blade before approving it for a variety of warm loads. Following that, the authors worked on a variety of steady zone designs, such as a modified indented blade. The above-mentioned effects of temperature appropriation include a speed vector plot and a Nusselt number. Also, it was thought that the heat transfer coefficient always increased, but the best heat transfer rate came from the modified triangular scored balance. The heat move coefficient of an altered trapezoidal indented balance was 6.08 W/m2°k, which was higher than the heat move coefficient of an altered rectangular scored balance, which was 5.67 W/m2°k. When compared to a rectangular unnotched balance, the result suggests that the warmth move pace of the rearranged triangular indented blade has increased by nearly 50.51 percent. [25]

II. OBJECTIVE

There are following objective are to be expected from the present work

- 1. The primary object of the present work to increase heat transfer rate from existing engine design.
- 2. To study the behavior of heat transfer from internal combustion engine.
- **3.** To evaluate the heat transfer rate by using transient thermal analysis for Actual IC engine cylinder.

REFERENCES

- [1] M M Abbood, H N Azziz "Investigating the consequences of fin geometry on bike cylinder cooling IOP conference collection: " 1067 012102, substances science and Engineering, 2021.
- [2] Abhishek Dasore a, Upendra Rajak a, Ramakrishna Konijeti b, Ramakrishna Balijepalli a, okay. Prahlada Rao c, Charan Kumar Ganteda b, Tikendra Nath Verma, Comparative numerical research of square and elliptical fins for air cooled IC engines, 2021.
- [3] S.Okay. Mohammad Shareef a, M Sai Vikas a, A.L.N Arun Kumar a, Abhishek Dasore c, Sanjay Chhalotre b, Upendra Rajak c, Trikendra Nath Verma d, layout and thermal evaluation of engine cylinder fin body using diverse fin Profiles,2021, Https://doi.Org/10.1016/j.Matpr.2021.04.116,2214-7853/ 2021 Elsevier Ltd. All rights reserved.
- [4] J. Laxmi Prasad, NEC Prasad, and Bugudala Srinivas, warmness switch evaluation for two-wheeler engine cooling fins by using the usage of CFD, third international conference on "advancements in Aeromechanical substances for manufacturing", https://doi.Org/10.1063/5.0036340, 05 February 2021
- [5] B.J. Patil and V. Shetty, Thermal analysis of wheeler engine fins, materials today: complaints, https://doi.Org/10.1016/j., 2214-7853/ 2021 Elsevier Ltd. All rights reserved
- [6] I. El Ghandouri, A. El Maakoul, S. Saadeddine, M. Meziane, design and Numerical Investigations of herbal Convection warmth switch of a new Rippling Fin form, carried out Thermal Engineering (2020), doi: https://doi.org/10.1016/j.Applthermaleng.2020.115670
- [7] P. Senthilkumar, S. Rajesh Babu, B. Koodalingam et al., design and thermal evaluation on round fin, materials these days: proceedings, https://doi.Org/10.1016/j.Matpr.2020.02.784, 2020, 2214-7853/2020 Elsevier Ltd. All rights reserved.
- [8] C. Thiagarajan, M. Prabhahar, S. Prakash et al., warmness transfer evaluation and optimization of engine cylinder liner the usage of one-of-a-kind substances, substances nowadays: court cases, https://doi.Org/10.1016/j.Matpr.2020.06.173, 2214-7853/ 2020 Elsevier Ltd. All rights reserved.
- [9] S. Padmanabhan, S. Thiagarajan, A. Deepan Raj Kumar et al., investigation of temperature distribution of fin profiles the usage of analytical and CFD evaluation, substances these days: complaints, https://doi.Org/10.1016/j.Matpr.2020.09.404, 2214-7853/ 2020 Elsevier Ltd. All rights rese
- [10] Nitesh Kumar Yadav, Suman Bikram Bam, and Sujan Shrestha* examining warmth transfer thru IC Engine Fins," researchgate.Book, August 2019,
- [11] Vishal Gupta, Pradeep Kr., Naman Sahu*, Kurmi" Thermal evaluation using FEM on Engine Fins: A assessment," IJTIMES (worldwide journal of Technical Innovation in modern-day Engineering and technological know-how), volume 4, number eight, August 2018
- [12] Charan, Srivastav, and Bharadwaj, "warm analysis On square Plate Fin with Perforations the use of Ansys," global magazine of creative studies mind, 2018.
- [13] Yakkala, k. Rama Chandra Manohar Somanath, M.Okay. Raghunadh. IOP Conf., "Optimization of Engine Fins of varying warmness transfer and Thermal Conductivity," by way of B. Santosh and B. Koteswararao. Arrangement: Engineering and substances science (2018)
- [14] Kiran Beldar and Avinash Patil posted "design and analysis of Chamber having Longitudinal Balances with rectangular Indents" inside the 2017 trouble of the international journal of scientific development and research (IJSDR).
- [15] Kiran Beldar and Avinash Patil posted "design and analysis of Chamber having Longitudinal Balances with rectangular Indents" inside the 2017 trouble of the international journal of scientific development and research (IJSDR).
- [16] Rajesh, Rahamathullah, and Malleswara Rao "Plan and streamlining of motor chamber blades by means of differing Geometry and material with heat exam,", international magazine of core Engineering and control, 2017.
- [17] Mayankjain, Mahendra Sankhala, and Kanhaiya Patidar contributed the thing "heat pass examination and streamlining of blades through variation in Geometry" to the July 2017 problem of the worldwide magazine of Mechanical and manufacturing Engineering.



- [18] Reddy Kummitha's "heat evaluation of Chamber Hurdle with Balances for diverse materials using ANSYS" become posted in 2016 by ICAAMM and Elsevier.
- [19] S.Ravikumar, Chandra, and Harish "Exploratory and brief Thermal evaluation of warmth Sink Fin for CPU processor for higher execution," by means of, substances technological know-how and Engineering, 197, 2017.
- [20] Sandeep Kumar and Nitin Dubey "exam and Thermal evaluation of heat Dissipation fee of single Cylinder SI Engine," by, IJEDR, extent 5, problem 2, 2017.
- [21] Owoseni Mogaji's article, "Numerical analysis of Radiation impact on warmth flow through Fin of square Profile," appeared within the American magazine of Engineering research (AJER), volume 6, trouble 10, pages 36-forty six, in 2017.
- [22] Deepak Tekhre, Jagdeesh Saini, layout change and Thermal analysis of IC Engine Fin, IJIRST worldwide journal for modern studies in science & technologyquantity 4 issue June 2017, ISSN (on-line): 2349-6010.
- [23] Pulkit Sagara, Puneet Teotiab, Akash Deep Sahlotc, H.C Thakurd, warmth switch analysis and optimization of engine fins of various surface roughness, 2214-7853 © 2017 Elsevier Ltd.
- [24] Dr. S. C. Kongre, Yogesh V. Barde, A overview Paper on Thermal analysis and warmth switch of single Cylinder S. I. Engine Fins, worldwide magazine of Engineering research & generation (IJERT) ISSN: 2278-0181 published via, www.Ijert.Org IC-QUEST - 2016 conference proceedings
- [25] Arefin supplied his paintings titled "heat evaluation of modified Pin Fin warmth Sink for natural Convection" at the 2016 fifth worldwide conference on Informatics, Electronics, and vision.
- [26] Balendra Singh and Satish Singh "A research Paper on warmth transfer in Notch Fin and UN Notch Fin," with the aid of, seemed inside the September 2016 difficulty of the global journal for studies in carried out technology and Engineering technology (IJRASET).
- [27] Barde Kongre wrote a evaluate article titled "A overview Paper on Thermal evaluation and heat switch of unmarried Cylinder S. I. Motor Fins" for the worldwide magazine of Engineering research and era (IJERT).
- [28] Natrayan, Selvaraj, and Alagirisamy "warm evaluation of Engine Fins with different Geometries,", international journal of modern research in technologicalknow-how, Engineering, and era, Vol. 5, may 2016,